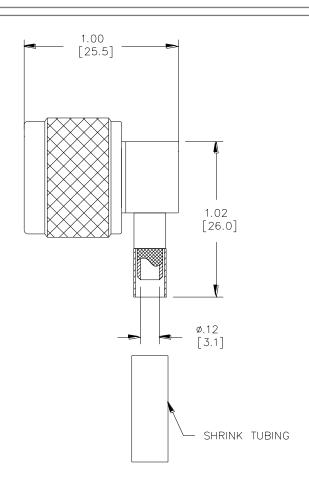


Model 73049

N Type Right-Angle Plug, 50 Ohm, Crimp Type, RG 55, 142



Model 73049 N Type Right-Angle Plug, 50 Ohm, Crimp Type, RG 55, 142



Features

- DC 6GHz bandwidth.
- Connectors are precision machined.
- Meets interface requirements MIL-C-39012.
- Connector accepts cable types RG/U: 55, 142

Materials

Center Conductor, Male: Brass, Gold Plated Connector Body: Brass, Nickel Plated Crimp Ferrule: Copper, Nickel Plated

Insulators: PTFE

Gasket: Silicone Rubber

Specifications

Impedance: 50Ω

Frequency Range: DC – 6GHz

Contact Resistance:

 $\begin{array}{ll} \text{Center Conductor:} & \leq 1.0 \text{ m}\Omega \\ \text{Outer Conductor:} & \leq 0.2 \text{ m}\Omega \\ \text{Insulation Reistance:} & \geq 5000 \text{ M}\Omega \\ \text{Dielectric Withstand Voltage:} & 1500 \text{V} \end{array}$

For CE compliance, do not hold in hand when

voltages exceed 33 Vrms / 70 Vdc.

VSWR: ≤1.5

Number of Insertions: 500 cycles minimum

Ordering Information

Model: **73049**

USA: Sales: 800-490-2361

Technical Support: technicalsupport@pomonatest.com

Fax: 425-446-5844

Europe: 31-(0) 40 2675 150 **International:** 425-446-5500

Where to Buy: www.pomonaelectronics.com

All dimensions are in inches. Tolerances (except noted): $.xx = \pm .02$ " (,51 mm), $.xxx = \pm .005$ " (,127 mm). All specifications are to the latest revisions. Specifications are subject to change without notice. Registered trademarks are the property of their respective companies.



Model 73049

N Type Right-Angle Plug, 50 Ohm, Crimp Type, RG 55, 142

Cable Types and Crimp Die Information

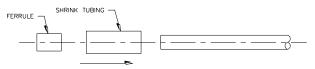
Connector Model #	Cable Groups	Crimp Die Cavity Size for Outer Ferrule
73049	RG 55, 142	.230 (5.9)

Cable Assembly Instructions

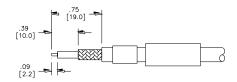




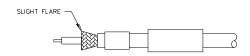
2. SLIDE FERRULE AND SHRINK TUBING OVER CABLE.



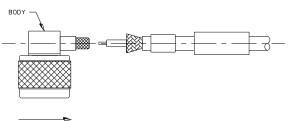
3. STRIP CABLE JACKET, BRAID AND DIELECTRIC TO SPECIFICATION LENGTHS.



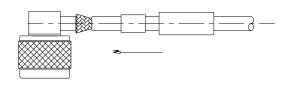
4. FLARE BRAD END SLIGHTLY.



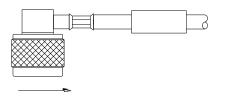
5. SLIDE CONNECTOR BODY OVER CENTER CONDUCTOR.



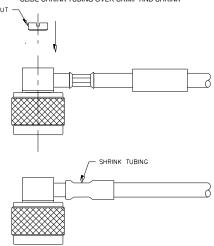
6. SLIDE OUTER FERRULE OVER BRAID AND UP AGAINST BODY ASSEMBLY.



7. CRIMP OPUTER FERRULE WITH APPRORIATE CRIMP TOOL.



8. SLIDE AND SCREW NUT. SLIDE SHRINK TUBING OVER CRIMP AND SHRINK



USA: Sales: 800-490-2361

Technical Support: technicalsupport@pomonatest.com

Fax: 425-446-5844

Europe: 31-(0) 40 2675 150 **International:** 425-446-5500

Where to Buy: www.pomonaelectronics.com

All dimensions are in inches. Tolerances (except noted): $.xx = \pm .02$ " (,51 mm), $.xxx = \pm .005$ " (,127 mm). All specifications are to the latest revisions. Specifications are subject to change without notice. Registered trademarks are the property of their respective companies.

