

## Model 72992 SMB JACK R/A CRIMP, RG174, 188, 316



Model 72992 SMB JACK R/A CRIMP, RG174, 188, 316

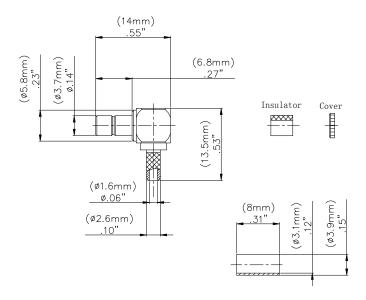
# Snap-on coupling and small size for fast connect and disconnect.

#### **Features**

- DC 3 GHz bandwidth.
- Meets MIL-C-39012, IEC 60169-1Q, BS9210N0007, NFC93650, CECC 22130.
- Small size and durability for RF coaxial applications.
- Precision machined and gold-plated for low loss.

### **Materials**

- · Body is machined brass with gold plating.
- Center contacts Plug is gold plated brass and Jack is gold plated beryllium copper.
- High quality PTFE insulators.
- Crimp Ferrules are nickel plated copper.
- Silicone rubber gaskets.



## **Specifications**

opecifications		
Impedance	50 Ω	
Frequency Range	DC - 3 GHz	
VSWR	1.3 max.	
Working Voltage	250 Vrms max.	
Dielectric withstand voltage	750 Vrms	
Center / Outer contact resistance	6 / 1 mΩ	
Number of insertions	500 cycles min.	
Insulation resistance	1,000 MΩ min.	
Temperature Range	-65° C to 165° C, -85° F to 329° F	

## Ordering **Information**

Model: 72992

Description: SMB JACK R/A CRIMP, RG174, 188, 316

USA: Sales: 800-490-2361

Technical Support: <a href="mailto:technicalsupport@pomonatest.com">technicalsupport@pomonatest.com</a>

Fax: 425-446-5844

**Europe:** 31-(0) 40 2675 150 **International**: 425-446-5500

Where to Buy: www.pomonaelectronics.com

All dimensions are in inches. Tolerances (except noted):  $.xx = \pm .02$ " (.51 mm),  $.xxx = \pm .005$ " (.127 mm). All specifications are to the latest revisions. Specifications are subject to change without notice. Registered trademarks are the property of their respective companies. D2003430 REV 001



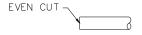
## Model 72992 SMB JACK R/A CRIMP, RG174, 188, 316

#### **Cable Types and Crimp Die Information**

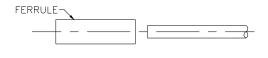
Connector Model #	Cable Groups	Crimp Die Cavity Size for Outer Ferrule
72992	RG174, 188, 316	.128 (3.3)

#### Cable Assembly Instructions

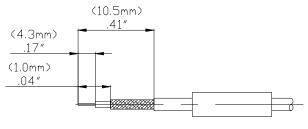
1. CUT CABLE END EVENLY AND PERPENDICULAR



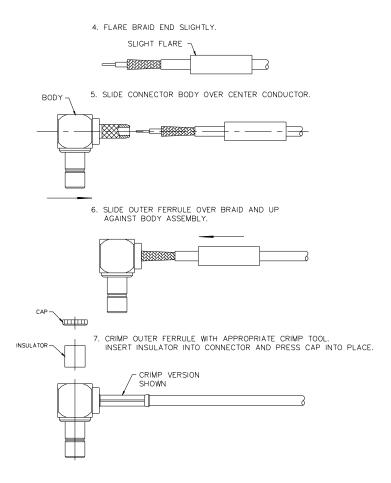
2. SLIDE OUTER FERRULE OVER CABLE END.



3. STRIP CABLE JACKET, BRAID, AND DIELECTRIC TO SPECIFICATION LENGTHS.



RECOMMENDED STRIP LENGTHS



USA: Sales: 800-490-2361

Technical Support: technicalsupport@pomonatest.com

TEL:03-5970828 FAX:03-5972622 新竹湖口工業區工業四路3號2F

Fax: 425-446-5844

**Europe:** 31-(0) 40 2675 150 **International**: 425-446-5500

Where to Buy: www.pomonaelectronics.com

are the property of their respective companies. D2003430 REV 001 Copyright © 2007 11/21/2007 Page 2 of 2 **免责替明** 資料僅供參考,若有與原廠不合之處,請以原廠規格為準,且不供任何證明文件之用



All dimensions are in inches. Tolerances (except noted):  $.xx = \pm .02$ " (.51 mm),  $.xxx = \pm .005$ " (.127 mm). All specifications are to the latest revisions.

Specifications are subject to change without notice. Registered trademarks